

Work Place Sentence Frames


KINDERGARTEN • UNIT 5

Make 3 copies of this set on heavy paper or card stock to include in your Work Place bins.

Each set of sentence frames is marked with the Work Place for which it is intended.

A star (★) indicates a set more suited for advanced students or those who have visited the Work Place before.

Many of the blanks are intended to be filled in with a number. Others will be filled in with words or phrases. More complex sentences have prompts below the blanks to indicate what should be filled in (as with Mad Libs).

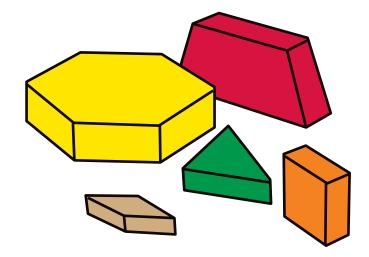


lam the ______circle/square

I rolled ____ and colored ___ shapes.

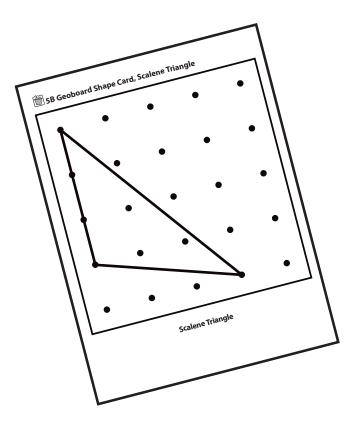
The first shape to get to 20

exactly is _______. cirlcle/square



I need ____ to get to 20!

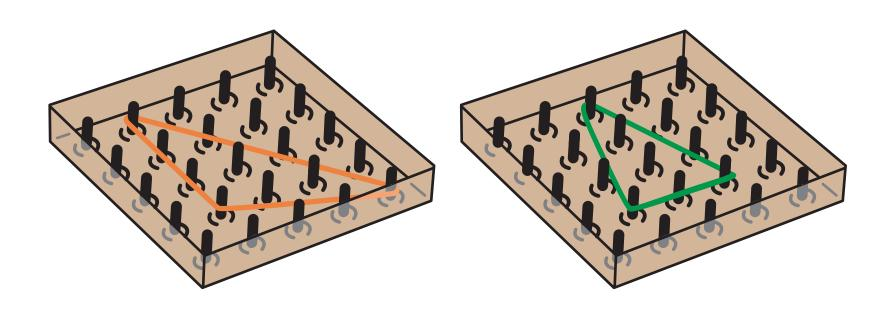




My card shows a ______.

My shape _____ match my card.

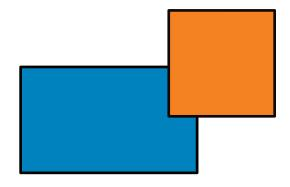
These triangles are different because

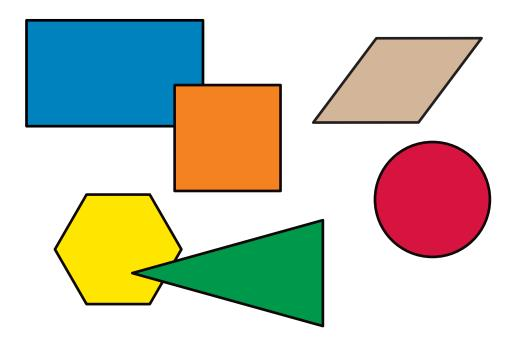


I spun the ______shape

I will trace it in the ____ column.

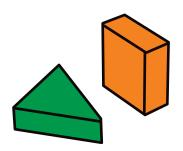
reached the top first!





The _____ column has _____ number more than the _____ column.


My design is a ______.



to make my design.

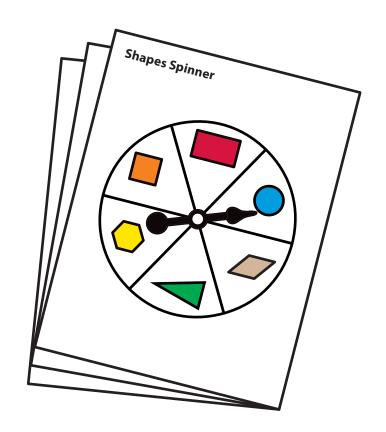
My design _____ match the mat.

Altogether, I need to use _____ shapes to create this design.

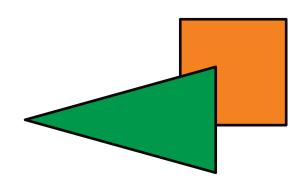


I rolled and spun a	a I need
to mark off shape	on my sheet.
filled in 3 rows, so You/I the winner! you are/I am	
There are shape	in this row.

I can write an equation to figure out how many more I need to make 10.



I spun a _____.



My caterpillar has eaten ____ shapes.

I need _____ to fill my caterpillar.

filled the caterpillar, so ____ win!

for ______ shape

